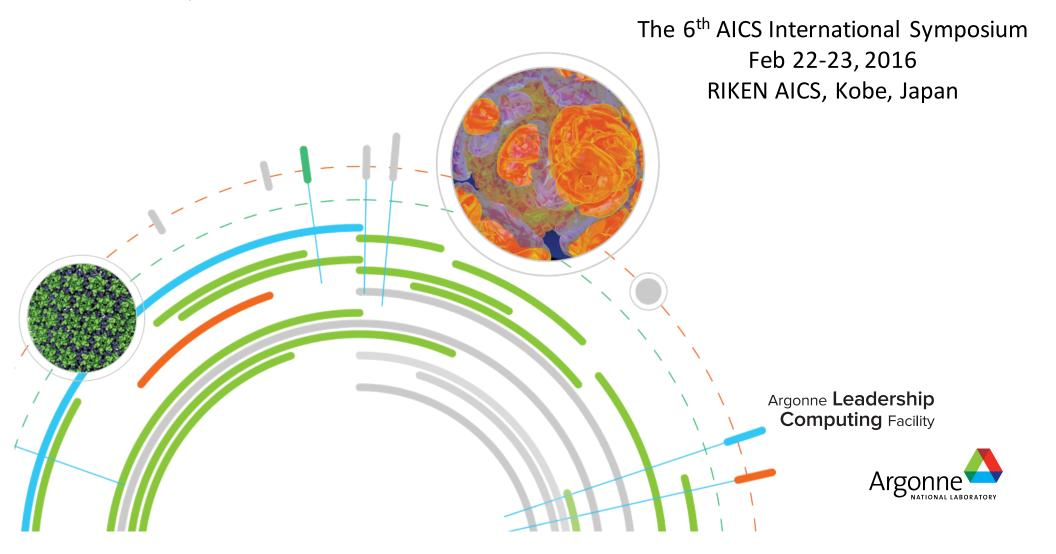
ALCF Operations Best Practices and Highlights

Mark Fahey



Overview

- \odot ALCF Organization and Structure
- \odot IBM BG/Q Mira
- \odot Storage/Archive
- \odot Operational highlights
 - Scheduling
 - Monitoring
 - Operational Assessment and Job Failure Analysis
- \odot CORAL
 - Theta and Aurora
 - What's new/what stays the same
- \odot Collaboration opportunities

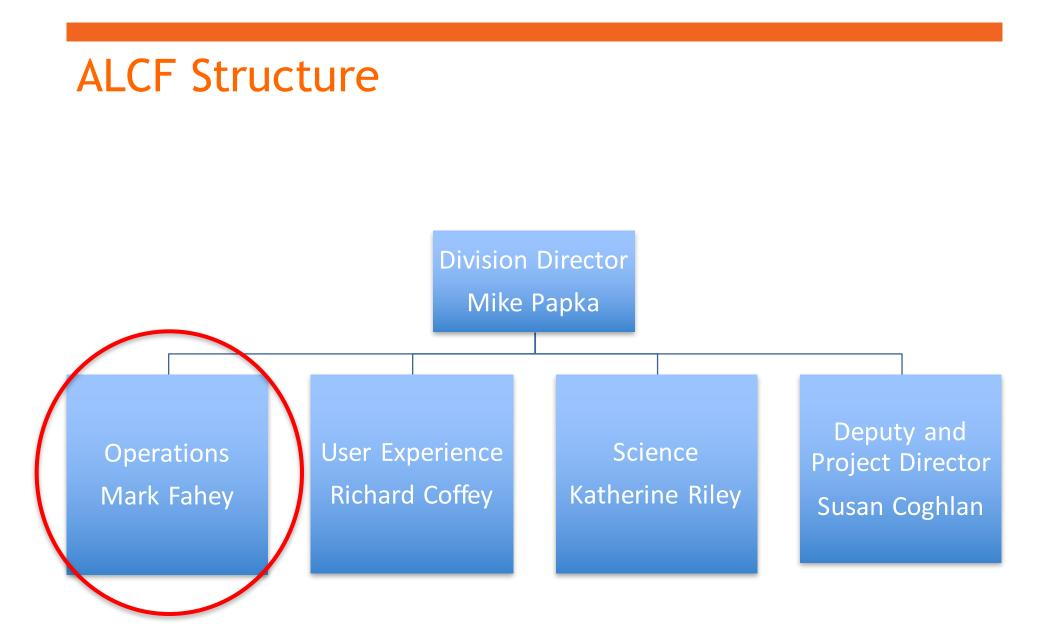


Argonne Leadership Computing Facility

 Supported by the DOE's Advanced Scientific Computing Research program, the Argonne Leadership Computing Facility is one of two DOE Leadership Computing Facility (LCF) centers in the nation dedicated to open science.



- The LCFs deploy two diverse high-performance computer architectures that are 10 to 100 times more powerful than systems typically available for open scientific research.
- The LCF provides world-class computational capabilities to the scientific and engineering community to advance fundamental discovery and understanding in a broad range of disciplines.



ALCF Operations Org Chart



ANL Cyber Security Rep

Mira - IBM Blue Gene/Q

- \odot 49,152 nodes / 786,432 cores
- \odot 768 TB of memory
- \odot Peak flop rate: 10 PF
- \odot Linpack flop rate: 8.1 PF

- ⊙ 48 racks
- ⊙ 16 1,600 MHz PowerPC A2 cores per node
- \odot 5D torus interconnect
- \odot 384 I/O nodes





Other ALCF resources

⊙ Cetus (T&D and prod.) – IBM Blue Gene/Q

- 4,096 nodes / 65,536 cores

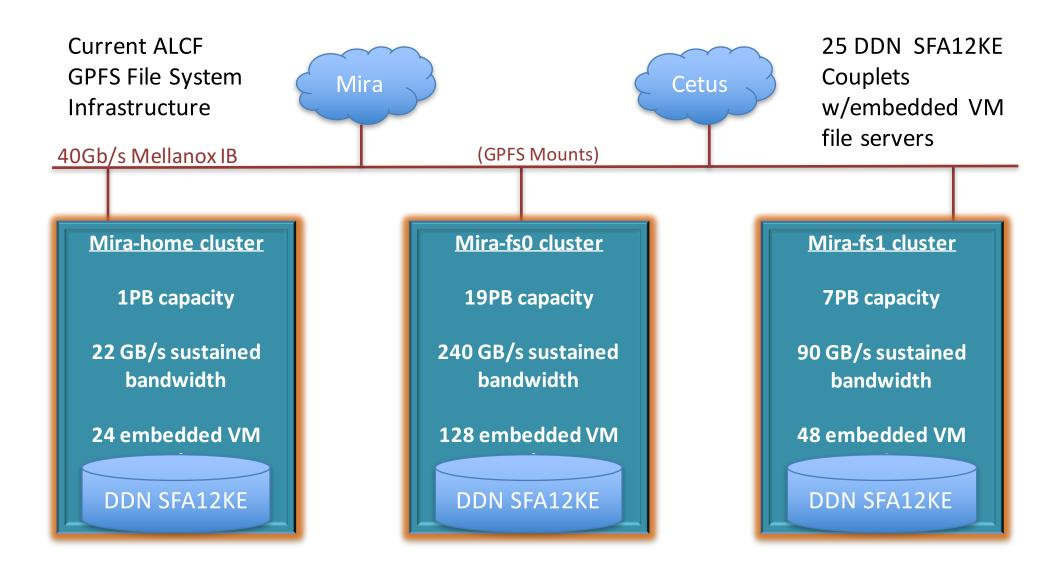
- ⊙ Vesta (T&D) IBM Blue Gene/Q
- Cooley (Visualization) Cray + NVIDIA

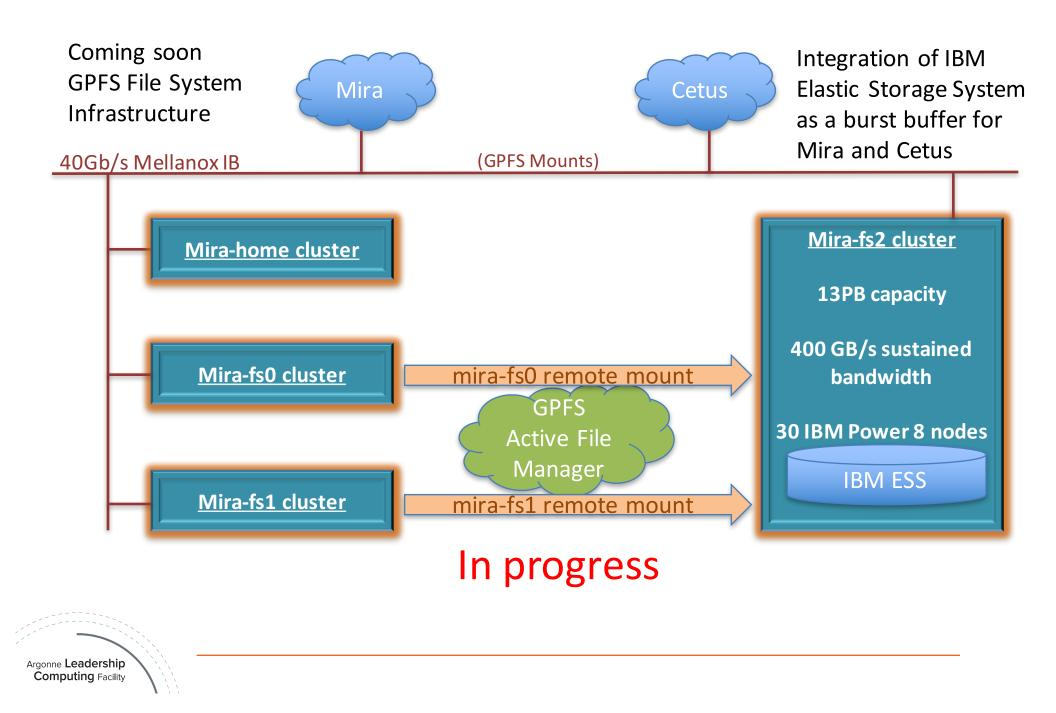
 - ◎ 293 TF peak flop rate



IBM Blue Gene/Q







Scheduling - Cobalt

- Orginally COBALT (Component-Based Lightweight Toolkit) was a set of component-based system software for system and resource management developed within Argonne's Mathematics and Computer Science Division
- \odot Cobalt is a set of system software for high performance machines
 - The main piece is a set of resource management components for IBM BG
 systems and clusters.
- \odot ALCF adopted the resource scheduling component and continued to enhance it for use within the facility
 - ALCF sees resource scheduling a major component of future facilities and its research/development efforts are focused on future needs

Mira multiple rack partitions ("blocks")



16384

	Nodes	A	В	С	D	E
ĺ	512	4	4	4	4	2
	1024	4	4	4	8	2
	2048	4	4	4	16	2
	4096	4/8	4	8/4	16	2
	8192	4	4	16	16	2
	12288	8	4	12	16	2
	16384	4/8	8/4	16	16	2
	24576	4	12	16	16	2
	32768	8	8	16	16	2
-	49152	8	12	16	16	2
-		1 1 1 1 1 1 1 1 1 1 1 1 1 1 1 1 1 1 1				

partlist will show you if a large free block is busy due to a wiring dependency

http://status.alcf.anl.gov/mira/activity

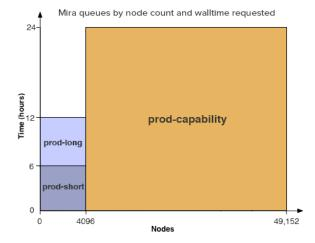
The number of large block sizes possible is:

# of nodes	# of blocks
49152	1
32768	3
24576	2
16384	9
12288	12
8192	6
4096	12
2048	24
1024	64
512	96

Mira job scheduling

 \odot Restrictions in queues

- **prod-long:** restricted to the row 0.
- prod-short, prod-capability: can run in the full machine



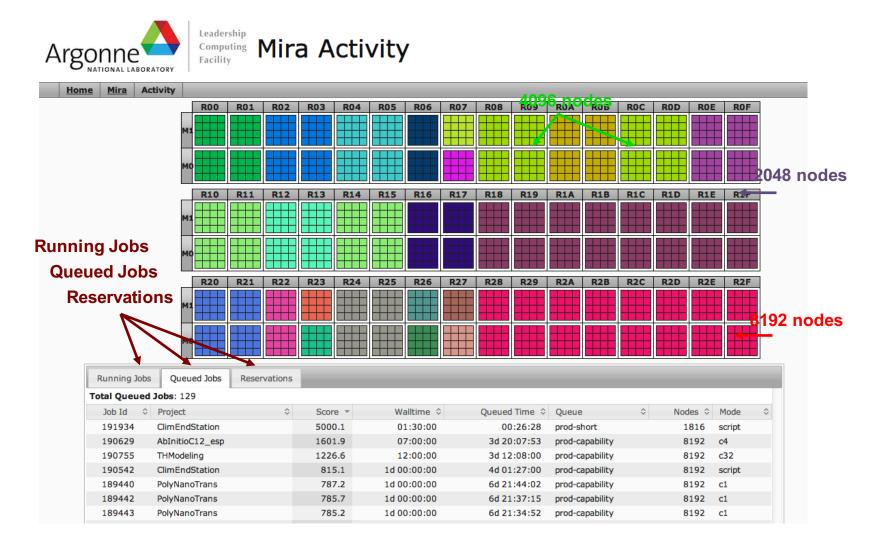
http://www.alcf.anl.gov/user-guides/job-scheduling-policy-bgq-systems

User Queued	Underlying Queue	Nodes	Wall-clock Time (hours)	Max. Running per User	Max. Queued per User
	prod-short	512 - 4096	0 - ≤6	5	20
	prod-long	512 - 4096	>6 - 12	5	20
prod	prod-capability	4097 - 49152	0 - 24	5	20
	backfill (*)	512 - 49152	0 - 6	5	20
prod-1024-torus	prod-1024-torus	1024	0 - 12	5	16
prod-32768-torus	prod-32768- torus	32768	0 - 24	1	20

(*) This queue is automatically selected based on the scheduling policy.

I/O to compute node ratio 1:128

Machine status web page



http://status.alcf.anl.gov/mira/activity



Monitoring

- Check_MK is a comprehensive Open-Source-Solution for monitoring developed around the Nagios-core
 - Allows creating rule-based configuration using Python and offloading work from the Nagios core to make it scale better, allowing more systems to be monitored from a single Nagios server
 - Checks that consist of agent-side and server-side parts
- \odot Check_MK is monitored using monit and MRTG
- Team members are asked to subscribe to categories of alerts. Individual subscriptions are meant to ensure that notifications remain relevant for each team member.
- Stakeholders are required to tune the monitoring of hosts and services

Monitoring - Slack integration

The ALCF Check_MK instance is further customized to publish alerts to a dedicated channel using the SLACK API

# m	onitor-alcf2 - Check_MK Firehose - Di 🛽 17 🕡 🔍 Search @ 🔂 💼
	Yesterday
8	cmk_crit BOT 20:06 12-15-2015 02:06:16 miralac4 :: gronkd health check :: CRITICAL -> CRITICAL (PROBLEM) :: CRITICAL - Socket timeout after 10 seconds
V	cmk_recovery BOT 20:07 12-15-2015 02:07:14 miralac4 :: gronkd health check :: CRITICAL -> OK (RECOVERY) :: HTTP OK: HTTP/1.0 200 OK - 133 bytes in 8.263 second response time
8	cmk_crit BOT 22:09 12-15-2015 04:09:23 scribe :: fs_/var/log/remote :: CRITICAL -> CRITICAL (PROBLEM) :: CRIT - 16.1% used (736.83 of 4579.0 GB), (levels at 80.00/90.00%), trend: +14.96GB / 24 hours - growing too fast (levels at 2.93GB/9.77GB per 24.0h)(!!)
	Today
8	cmk_crit BOT 00:12 12-15-2015 06:12:52 cooleylogin2 :: CPU load :: WARNING -> CRITICAL (PROBLEM) :: CRIT - 15min load 126.29 at 12 CPUs, (critical level at 10.00)
1	cmk_warning BOT 00:15 12-15-2015 06:15:52 cooleylogin2 :: CPU load :: CRITICAL -> WARNING (PROBLEM) :: WARN - 15min load 117.71 at 12 CPUs, (warning level at 5.00)
	cmk_recovery BOT 00:26 12-15-2015 06:26:52 <i>cooleylogin2</i> :: CPU load :: WARNING -> OK (RECOVERY) :: OK - 15min load 58.37 at 12 CPUs

Check_MK GUI

Standard UI landing

~720 - hosts monitored ~50000 - services monitored ~10 - host checks per second ~1200 - service checks per second

ALCF monitoring statistics

XG

© Mathias Kettr

	0000						<i></i>	8897/4				
_Check ´^K <	1.2.4	Main	Overv	view								rmilner (admin) 13:54 💢
- Server time	×	Host Sta	atistics			Service Statis	stics				Host Prob	lems (unhandled)
19:54		1031 31		Up	707				OK	48		t Icons Age Status detail
19.54		A		Down	1	A			In Downti		336	
- Quicksearch	×	1		Unreachat In Downtin					On Down Warning	host	1 4	
0			Y		10 3				Unknown		0	
– Views	×			Total	747				Critical Total	48	2	
▼ Dashboards					717						934	
Host & Services Problems Main Overview		Service State	Problems Host	(unhandled) Service	lcons	Status detail		Eve	nts of rece Time	nt 4 hours Host	Service	Check output
▼ Hosts All hosts All hosts (Mini)				Number of threads	\$ ☆ 🔩	WARN - 2115 threads (warning at	2015	•		miralac4	gronkd health check	HTTP OK: HTTP/1.0 200 C - 133 bytes in 0.007 secon response time
All hosts (tiled) Favourite hosts Host search						2000) WARN - 15.9%		•	115 sec	miralac4	gronkd health check	CRITICAL - Socket timeour after 10 seconds
						used (727.50 of 4579.0 GB), (levels at		00	3 min	miralac4	gronkd health check	HTTP OK: HTTP/1.0 200 C - 133 bytes in 0.173 secon response time
Hostgroups (Summary) Services All services	. v	VARN	scribe	fs_/var/log/remote	🕏 🚖	80.00/90.00%), trend: +6.75GB / 24 hours -		•	3 min	miralac4	gronkd health check	CRITICAL - Socket timeour after 10 seconds
Favorite services Recently changed services Serv. by host groups						growing too fast (levels at 2.93GB/9.77GB		•	6 min	miralac4	gronkd health check	HTTP OK: HTTP/1.0 200 C - 133 bytes in 6.092 second response time
Service search ▼ Servicegroups						per 24.0h) warn		•	6 min	miralac4	gronkd health check	CRITICAL - Socket timeour after 10 seconds
Servicegroups (Grid) Servicegroups (Summary) Services by group								•	9 min	miralac4	gronkd health check	HTTP OK: HTTP/1.0 200 C - 133 bytes in 0.007 secon response time
Business Intelligence All Aggregations Hostname Aggregations								•	9 min	miralac4	gronkd health check	CRITICAL - Socket timeour after 10 seconds
Problem Aggregations Single-Host Aggregations Single-Host Problems								•	12 min	miralac4	gronkd health check	HTTP OK: HTTP/1.0 200 C - 133 bytes in 0.007 secon response time
▼ Problems Alert Statistics Host problems								•	12 min	miralac4	gronkd health check	CRITICAL - Socket timeour after 10 seconds
Pending Services								OR	15 min	cc040	Number of threads	OK - 1499 threads
Service problems Stale services ▼ Addons Search Graphs								•	15 min	miralac4	gronkd health check	HTTP OK: HTTP/1.0 200 C - 133 bytes in 0.007 second response time
▼ Event Console Events								•	15 min	miralac4	gronkd health check	CRITICAL - Socket timeour after 10 seconds
Recent Event History									16 min	cc040	Number of threads	WARN - 2082 threads (warning at 2000)
Comments Downtimes Host- and Service events								•	18 min	miralac4	gronkd health check	HTTP OK: HTTP/1.0 200 C - 133 bytes in 0.007 secon response time
Host- and Service notifications Search Global Logfile	Т							•	19 min	miralac4	gronkd health check	CRITICAL - Socket timeour after 10 seconds
- WATO · Configuration	×							•	23 min	miralac4	gronkd health check	HTTP OK: HTTP/1.0 200 C - 133 bytes in 4.669 secon response time
main Menu								•	23 min	miralac4	gronkd health check	CRITICAL - Socket timeour after 10 seconds
Hosts Host Tags Global Settings								•	25 min	miralac4	gronkd health check	HTTP OK: HTTP/1.0 200 C - 133 bytes in 0.063 secon response time
K Host & Service Parameters								00	26 min	cc040	Number of threads	OK - 1895 threads
Service Groups								00	26 min	cc003	Number of threads	OK - 1810 threads



Host and service views

Services of Hosts	Service CPU load, trebuchet 1 row milner (admin) 14:08 🔀								
🔍 🗜 🔨 🔲 1 30s 🥒 WATO	🖉 Edit View 🗳 Availability			R 🚬 🔨 🗹 1 off 💋 🖉 WAT	O 😽 Graphs	Host/Svc notific.	💈 Host history	🖌 Edit View	Availability
trebuchet				0%					
State Service	Status detail	Age Checked Icons		Site alias Hostname	trebuchet				
OK Check_MK	OK - Agent version 1.2.4p2-lcf4, execution time 1.5 sec	- ~	1.5s	Service description	CPU load				
OK CPU load	OK - 15min load 0.06 at 8 CPUs	2013-12-12 22:47:52 2015-12-15 20:02:01 📚 🔶	0.2	Service icons	2 🔆				
OK CPU utilization	OK - user: 0.1%, system: 0.4%, wait: 0.0%	2013-12-12 22:47:52 2015-12-15 20:02:01 😤 🚖	0%	Service state	OK				
OK Disk IO SUMMARY	OK - 0.00B/sec read, 44.13kB/sec write, IOs: 2.78/sec	2013-12-12 22:47:52 2015-12-15 20:02:01 🚳 🔆	0.00M/s 0.04M/s	Service groups the service is member of					
OK fs_/	OK - 38.3% used (7.54 of 19.7 GB), (levels at 80.00/90.00%), trend: +643.93B / 24 hours	2013-12-12 22:47:52 2015-12-15 20:02:01 🕸 🚖	<mark>3</mark> 8.31%	Service service level					
OK fs_/boot	OK - 26.0% used (0.12 of 0.5 GB), (levels at 80.00/90.00%), trend: +195.50B / 24 hours	2013-12-12 22:47:52 2015-12-15 20:02:01 🕸 🔆	25.97%	Service contact groups	infrastructure				
OK fs_/boot/efi	OK - 0.2% used (0.00 of 0.1 GB), (levels at 80.00/90.00%),	2013-12-12 22:47:52 2015-12-15 20:02:01 😤 🔶	0.25%	Service contacts Output of check plugin	acherry, blenard, bsallen, eholohan, g OK - 15min load 0.08 at 8 CPUs	west, jreddy, network-outages,	rmilner, tjackson		
-	trend: 0.00B / 24 hours OK - 15.5% used (3.06 of 19.7 GB), (levels at 80.00/90.00%),		15.53%	Long output of check plugin (multiline)	on - rominioad 0.06 at 6 CPUs				
OK fs_/opt	trend: 0.00B / 24 hours	2013-12-12 22.47.32 2013-12-13 20.02.01		Service performance data	load1=0.12;40;80;0;8 load5=0.13;40;8	80;0;8 load15=0.08;40;80;0;8			
OK fs_/tmp	OK - 6.9% used (0.63 of 9.2 GB), (levels at 80.00/90.00%), trend: +7.19kB / 24 hours	2013-12-12 22:47:52 2015-12-15 20:02:01 📽 🚖	6.86%	Service Perf-O-Meter			0.1		
OK fs_/var	OK - 19.4% used (7.66 of 39.4 GB), (levels at 80.00/90.00%), trend: +7.92MB / 24 hours	2013-12-12 22:47:52 2015-12-15 20:02:01 🕸 😭	19.45%	Service check command	check_mk-cpu.loads				
OK Interface eth0	OK - [3] (up) MAC: 5c:f3:fc:e2:b2:94, speed unknown, in: 1.65kB/s, out: 529.89B/s	2015-05-11 18:08:06 2015-12-15 20:02:01 🔹 🔆	1.6kB/s 529.9B/s	Service normal/retry check interval	60s/60s				
OK Interface eth1	OK - [4] (up) MAC: 5c:f3:fc:e2:b2:96, speed unknown, in: 7.26kB/s, out: 4.63kB/s	2015-04-18 00:33:46 2015-12-15 20:02:01 🗟 🔆	7.3kB/s 4.6kB/s	Current check attempt Service notification number	1/1 0				
OK Interface eth2	OK - [5] (up) MAC: 5c:f3:fc:34:a5:0c, speed unknown, in: 3:20kB/s, out: 2.92kB/s	2015-01-28 01:25:54 2015-12-15 20:02:01 📸 🚖	3.2kB/s 2.9kB/s	Service check type	PASSIVE				
	OK - [2] (up) MAC:		507.404 0.004	The age of the current service state	2013-12-12 22:47:52				
OK Interface ib0	80:00:00:48:fe:80:00:00:00:00:00:00:00:2:c9:03:00:4d:9d:d5, speed unknown, in: 587.12B/s, out: 0.00B/s	. 2013-12-12 22:47:52 2015-12-15 20:02:01 🐞 💥	587.1B/s 0.0B/s	The time since the last check of the service The time of the next scheduled service check	76 sec				
OK Interface Io	OK - [1] (up) MAC: 00:00:00:00:00:00, speed unknown, in: 46.23B/s, out: 46.23B/s	2013-12-12 22:47:52 2015-12-15 20:02:01 🛱 🚖	46.2B/s 46.2B/s	The time of the next service notification					
OK Interface xeth0	OK - [8] (up) MAC: 00:02:c9:4d:9d:d5, speed unknown, in: 172.86B/s, out: 607.47B/s	2014-02-05 01:58:38 2015-12-15 20:02:01 😂 🔆	172.9B/s 607.5B/s	The time of the last service notification	-				
OK IPMI Sensor Cable/Interconnect_Video_USB	OK - Sensor status is Cable/Interconnect_is_connected	2014-08-05 17:24:49 2015-12-15 20:02:01 🔹 🔆		Service check latency Service check duration	0.000 sec				
OK IPMI Sensor Chip_Set_Sys_Board_Fault	OK - Sensor status is OK	2014-08-05 17:24:49 2015-12-15 20:02:01 🕵 👷		Currently in downtime	no				
OK IPMI Sensor Cooling_Device_Cooling_Zone_1	OK - Sensor status is Fully_Redundant	2014-08-05 17:24:49 2015-12-15 20:02:01 🚳 🔆		In notification period	yes				
OK IPMI Sensor Cooling_Device_Cooling_Zone_2	OK - Sensor status is Fully Redundant	2014-08-05 17:24:49 2015-12-15 20:02:01 😤 🔶		Service notification period	24X7				
OK IPMI Sensor Cooling Device Cooling Zone 3	OK - Sensor status is Fully Redundant	2014-08-05 17:24:49 2015-12-15 20:02:01 😤 🔶		Service alternative display name	CPU load				
OK IPMI Sensor Critical Interrupt CPUs	OK - Sensor status is OK	2014-08-05 17:24:49 2015-12-15 20:02:01 😤 🔶		Check manual (for Check_MK based checks)	This check measures and checks the check_mk only displays the 1 and 15		s for 1, 5 and 15 minute aver	age are sent, although the P	NP template shipped with
OK IPMI Sensor Critical_Interrupt_DIMMs	OK - Sensor status is OK	2014-08-05 17:24:49 2015-12-15 20:02:01			Note: The CPU load is the average n	umber of processes that are cu	rrently in the state "running".	Do not mix this up with the C	PU "utiliziation" (which
OK IPMI Sensor Critical_Interrupt_NMI_State	OK - Sensor status is OK	2014-08-05 17:24:49 2015-12-15 20:02:01 😂 🔶			measures the current usage of the CF	PU in percent).			
OK IPMI Sensor Critical_Interrupt_PCIs	OK - Sensor status is OK	2014-08-05 17:24:49 2015-12-15 20:02:01		Custom services notes					
OK IPMI Sensor Current_Avg_Power	OK - Current value 100.0 W	2014-08-05 17:24:49 2015-12-15 20:02:01 🕵 🔶	100	PNP service graph		CPU Load for trebuc	het	RRD TO	
OK IPMI Sensor Current_Pwr_Rail_A_Fault	OK - Sensor status is transition_to_OK	2014-08-05 17:24:49 2015-12-15 20:02:01			1.5				
OK IPMI Sensor Current_Pwr_Rail_B_Fault	OK - Sensor status is transition_to_OK	2014-08-05 17:24:49 2015-12-15 20:02:01 🔹 🔆					1 180		
OK IPMI Sensor Current_Pwr_Rail_C_Fault	OK - Sensor status is transition_to_OK	2014-08-05 17:24:49 2015-12-15 20:02:01 🔹 🚖			P 0.5			TIXER	
OK IPMI Sensor Current_Pwr_Rail_D_Fault	OK - Sensor status is transition_to_OK	2014-08-05 17:24:49 2015-12-15 20:02:01 🔹 🚖			0.0 Tue 00:00	hard a mar present with	Tue 12:00	ula la	
OK IPMI Sensor Current_Pwr_Rail_E_Fault	OK - Sensor status is transition_to_OK	2014-08-05 17:24:49 2015-12-15 20:02:01 🔹 🖕			Load average 1 min	0.12 last 0.10 avg	1.25 max		
OK IPMI Sensor Drive_Slot_Drive_0	OK - Sensor status is Drive_Presence	2014-08-05 17:24:49 2015-12-15 20:02:01 🔹 🖕			Load average 15 min	0.08 last 0.04 avg	0.17 max		

Operational Assessment Process

- \odot We account for every core-second on the primary production machines
- ⊙ We track the fate of every job launched on the system and classify the cause of interrupt if it does not end successfully
- Once a week, at least one member representing the major components of the machine (BG, storage, networking, infrastructure, etc.) meets to validate the previous weeks data. Most can be done automatically, but some require scrubbing logs
- \odot All results are stored in a database and we use this information to drive where we focus our improvement efforts



Job Failure Analysis Process

- \odot How we track availability, outages, and failure categories
- \odot We do weekly Job Failure Analysis (JFA)
 - We do root cause analysis on every job that ran the previous week; Considered system error unless we can find explicit proof / "probable cause" it is user error.
 - On Wednesday afternoon, the Ops team gets in a room and walks through anything that wasn't pre-classified
 - Produces Job MTTI, which internally is what we track. Also categorizes failures, which drives improvement projects.
- \odot We account for every core-second on the machine
 - Up, scheduled down, unscheduled down; utilized or idle
 - Integers make reconciliation easy

- \odot This software is very specific to us, but maybe someday (more on that later)
- $\odot\,$ We try to have a command for everything that also logs relevant data for later reporting
 - [begin|end]-service-action; maintman for maintenance; Scheduler reservations.
 - The Blue Gene comes with this built-in; porting to the Cray is going to be a challenge

Maintenance Manager - maintman or mm2

 \odot Script that automates our maintenance processes

- \odot In our opinion, a very nice tool
- ⊙ For this discussion, what is apropos is that it writes records into our database and modifies scheduler reservations that are part of the availability calculation

Usage: mm2 <c< td=""><td colspan="7">Usage: mm2 <command/> [<args>]</args></td></c<>	Usage: mm2 <command/> [<args>]</args>						
Some useful m	<pre>im2 commands are:</pre>						
hingtifu	Sand out amail to years notifying about DI maintenance polated tacks						
binotify	Send out email to users notifying about BI maintenance related tasks						
call	Send out the call for scheduled maintenance						
defer	defers a pm reservation for a resource						
extend	extends a pm reservation already in place for a resource						
initsched	initializes a calendar based schedule with pm ticket items.						
nagios	Enable/disable nagios alerting						
notify	Send out email to users notifying about maintenance related tasks						
notity							
reserve	checks and/or sets a pm reservation for a resource						
sendsched	Emails the schedule for next maintenance to the team						
version	prints out the version string of mm?						
version	prints out the version string of mm2						

See 'mm2 help <command>' for information on a specific command.

The pre-classification script

- \odot The script is run daily, and loads interrupts to be analyzed.
- Staff can choose to do analysis / data entry ahead of the Wed meeting
- \odot Below is an example of the output of what the script produces.
- This email is post-JFA, so it includes the resulting analysis (the comments)

New interrupt: id=0, num_events=1 2015-07-29 03:24:14: jobid=514738, mode=script user={ part='MIR-00000-73FF1-16384', type=Unknown, msg='UNCLASSIFIED: abnormal termination by signal 15 from rank 1080. Delivered by kill_job user on host miralac1'

User error: user killed task with kill_job

New interrupt: id=1, num_events=2

2015-07-30 03:54:01: jobid=523195, mode=script user=. part='R22-M1-N08-J13', type=System, msg='fatal RAS event'

The install of a kernel image failed, domain[0] rc=1 for image /bgsys/drivers/ppcfloor/boot/cnk 2015-07-29 05:36:44: jobid=518826, mode=script user= part='MIR-08000-3BFF1-8192', type=System, msg='RAS 42745348 with task kill signal SIG35'

System error: CFAM, L1P and DDR machinechecks - node was replaced

JFA Web App

- This shows all the records the preclassification couldn't automatically identify
- Each person in the room runs this (as well as it being projected) and they can select an event that they will analyze

	ira Home	wercon	ne pershey	Admin T	ools				
	<u>Dashboard</u>								
					Ent	OAR	notations in range incidents in range range (empty until JFA is complete)		
	Dragging disabled.								
						_	ect jobs based on: ude System-level events		
						User			
						Project:	-		
						Select e	vents Deselect events		
	Hide 🔒					User interrup	ot-6349: user killed task with kill_job		
	2015-07-29 (03:24:14	514738 😐		MIR-00000-73FF1	- 16384 script	UNCLASSIFIED: abnormal terminati signal 15 from rank 1080. Delive kill_job user on host mi	red by Unknown	
L									
	Hide				System interro		e: CFAM, L1P and DDR machinechecks - no sed as complete by « pershey	ode was replaced	
	2015-07-29	05:36:44	518826 😐	-	MIR-08000-3BFF1	-8192 script	RAS 42745348 with task kill sign	<u>al SIG35</u> System	
т	2015-07-30 (The install of		523195 ⊖ mage failed, d	omain[0] rc=1	R22-M1-N08-J13 for image /bgsys/	script /drivers/ppcfloor/b	fatal RAS event	System	
	Hide 🔒					User inte	rrupt-6412: Exit code out of range		
	Hide 8 2015-07-29 (08:36:31	521481 e	~	MIR-08CC0-3BFF1		rrupt-6412: Exit code out of range	Unknown	
			521481 e 521784 e	<u> </u>	MIR-08CC0-3BFF1 MIR-08CC0-3BFF1	-512 script		Unknown Unknown	
	2015-07-29 (11:33:54				L-512 script	task non-zero exit status 255		
	2015-07-29 (11:33:54 12:26:37	521784 😐		MIR-08CC0-3BFF1	1-512 script 1-512 script	task non-zero exit status 255	Unknown	
	2015-07-29 (2015-07-29 1 2015-07-29 1	11:33:54 12:26:37 14:31:43	521784 o 521482 o	inter:	MIR-08CC0-3BFF1 MIR-08800-3BB31	-512 script -512 script -512 script -512 script	task non-zero exit status 255 task non-zero exit status 255 task non-zero exit status 255	Unknown Unknown	
	2015-07-29 (2015-07-29 1 2015-07-29 1 2015-07-29 1	11:33:54 12:26:37 14:31:43 15:47:30	521784 e 521482 e 521785 e	inter:	MIR-08CC0-3BFF1 MIR-08800-3BB31 MIR-08CC0-3BFF1	I-512 script I-512 script I-512 script I-512 script I-512 script	task non-zero exit status 255 task non-zero exit status 255 task non-zero exit status 255 task non-zero exit status 255	Unknown Unknown Unknown	

"Component" Analysis

- \odot We also classify by "component"
- This allows us to see what is giving us problems and drives improvement projects.
- One of the first real wins: We discovered that GPFS was 3x the next source of failures. We investigated and discovered we were getting timeouts and moving the management functions to dedicated nodes dropped GPFS down into the noise.

Component fault analysis (Recent range: prior 90 days,

Component	Count (Recent)	Count (All)
machine gpfs sw/driver stack	25 21 3	305 59 33
ddn	2	4
facility	1	4

528011	MIR-468C6-738F1-512	script	task non-zero exit status 1	Unknown	
527325 •	MIR-004C0-337F1-512	c32	task non-zero exit status 96	Unknown	
528108	MIR-40C80-73FF1-1-1024	script	NO TASKS RUN: script mode	Unknown	
	Unknown interrupt-6433: auto ge		rrupt 1 (on 2015-08-06 10:25:04.905415+0 id (temporary): 6433	0:00) (Assigned)	
			: Unknown :		
		Reso	wrce: Mira :		
		Component			
			E N/A		
			PEBKAC no fault		
	auto generated interrupt 1 (on 2015-08-0	6 svc network 9:00)		
			admin infrastructure		
	Location:		security		
		Done/Save	e machine		
526255 .	MIR-004C0-337F1-512	script	pvfs 🗟 tit status 255 data fabric	Unknown	
525775 o	R2E-M0-N09-J14	script	scheduler login sn (hardware) ddn	System	
			facility		
527572 .	MIR-08080-383F1-1-1024	C8	sw/driver stackcit_status 1	Unknown	
524598	MIR-44800-77831-512	script	task non-zero exit status 255	Unknown	
	Unknown interrupt-643	4: auto gener	ated interrupt 2 (on 2015-08-06 10:25:04	.905415+00:00)	
527178 .	MIR-08000-38331-512	script	task non-zero exit status 255	Unknown	
and the second se				Unknown	

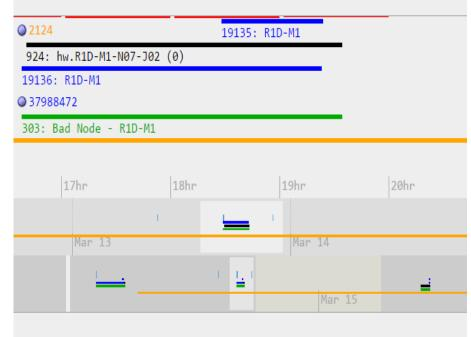


Incident Timeline

oility

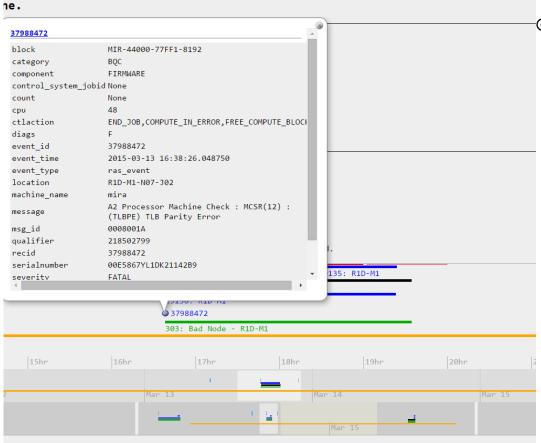
Argonne Leadership Computing Facility

; bands during high-density periods. data from warehouse is displayed in the background.



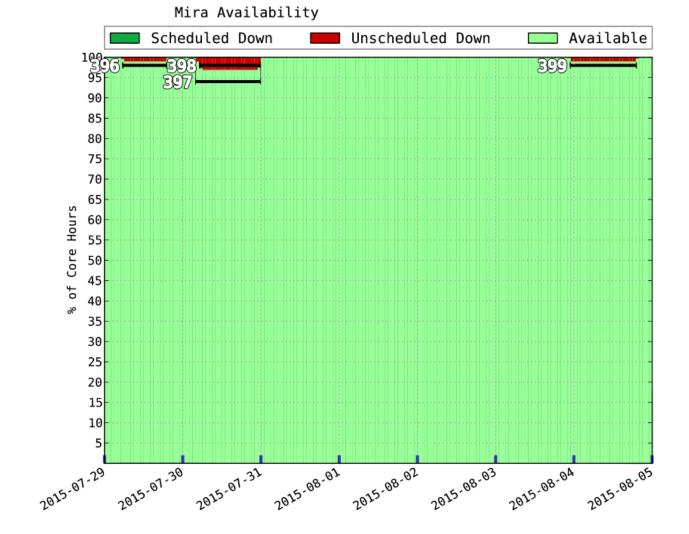
- Trying to figure out when an incident began and ended is nontrivial.
- \odot This shows all the sources of data about a given incident.
- We take the "union" of all the events to determine the duration of the incident.

Incident Timeline - drill down



 From this screen you can drill down into the details for any entry.

Our standard availability report



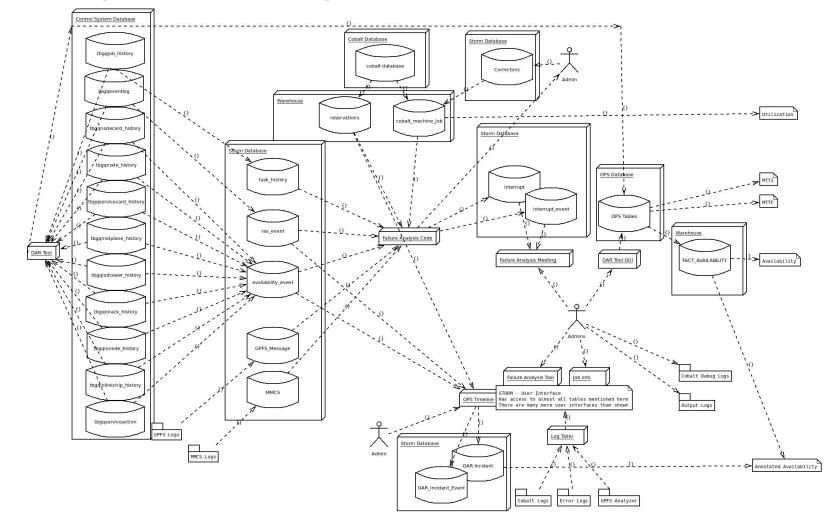
Generated on 2015-08-06 13:01:08

Scheduled 99.435652% Overall 99.435652% Start 2015-07-29 End 2015-08-04

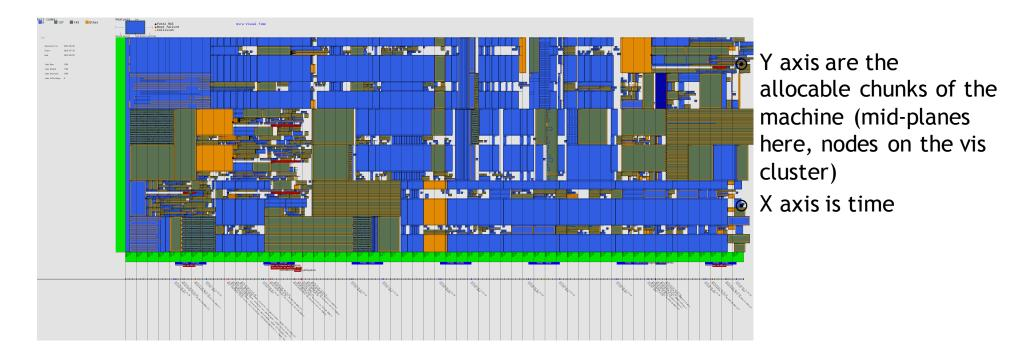
Incidents:

ID Name 396. Bad Node - R22-M1 397. Bad Node - R22-M1 398. Link Errors - R13-M1 to R1B-M1 399. Bad Node - R06-M1-N15-J27

The (complicated) Big Picture...



Machine Time Overlay...



- \odot Easy to see scheduling; Also helps find bugs, like two jobs running on the same resource at one time.
- $\odot\,$ There is a lot of information encoded here
- This is general; Any information you can provide that is (data, location, time) can be displayed this way; We also use this for coolant temperature, power consumption, etc..

CORAL- <u>Collaboration of ORNL</u>, <u>Argonne</u>, <u>L</u>LNL

- \odot Provide the Leadership computing capabilities needed for the DOE Office of Science mission from 2018 through 2022
 - Capabilities for INCITE and ALCC science projects
- CORAL was formed by grouping the three Labs who would be acquiring Leadership computers in the same timeframe (2017-2018), benefits include:
 - Shared technical expertise
 - Decreases risks due to the broader experiences, and broader range of expertise of the collaboration
 - Lower collective cost for developing and responding to RFP

CORAL Overview

Objective - Procure 3 leadership computers to be sited at Argonne, ORNL, and LLNL in CY17-18.



Leadership Computers RFP requests >100 PF, 2 GB/core main memory, local NVRAM, and science performance 4x-8x Titan or Sequoia

Approach

Competitive process – 1 RFP (issued by LLNL) leading to 2 R&D contracts and 3 computer procurement contracts

For risk reduction and to meet a broad set of requirements, 2 architectural paths will be selected – and Argonne and ORNL must choose different architectures

Once selected, multi-year lab-awardee relationship to co-design computers

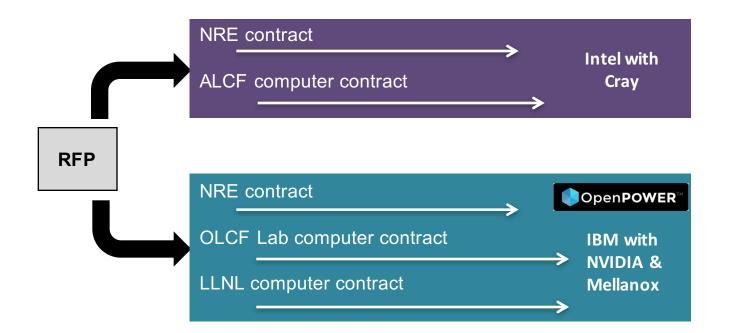
Both R&D contracts jointly managed by the 3 Labs

Each lab manages and negotiates its own computer procurement contract, and may exercise options to meet their specific needs

Understanding that long procurement lead time may impact architectural characteristics and designs of procured computers

Results of CORAL Procurement

Two Diverse Architecture Paths



2018 ALCF Leadership System

Many Core architecture

System Name: Aurora

Vendor: Intel (Prime) / Cray (Integrator) Delivery date: 2018



- \odot Over 13X Mira's application performance
- \odot Over 180 PF peak performance
- ⊙ More than 50,000 nodes with 3rd Generation Intel® Xeon Phi™ processor
 - Code name Knights Hill, > 60 cores
- \odot Over 7 PB total system memory
 - High Bandwidth On-Package Memory, Local Memory, and Persistent Memory
- 2nd Generation Intel® Omni-Path Architecture with silicon photonics in a dragonfly topology

More than 150 PB Lustre file system capacity with > 1 TB/s I/O
 performance

2016 ALCF Theta System Many Core architecture

Vendor: Intel (Prime) / Cray (Integrator)

- \odot Transition and data analytics system
- ⊙ Over 8.5 PF peak performance



- ⊙ More than 2,500 nodes with 2nd Generation Intel® Xeon Phi™ processor
 - Code name Knights Landing, > 60 cores
- \odot 192GB DDR4 memory and up to 16GB HBM on each node
- $\odot~128GB~SSD$ on each node
- \odot Cray Aries high speed interconnect in dragonfly topology
- ⊙ Initial file system: 10PB Lustre file system, 200 GB/s throughput
- \odot Cray XC system
- \odot Cray software stack
- $\odot~$ ~1.7 MW peak power



Systems feature summary

System Feature	Mira (2012)	Theta (2016)	Aurora (2018)
Peak Performance	10 PF	> 8.5 PF	180 PF
Number of Nodes	49,152	> 2,500	> 50,000
Aggregate HBM, local memory, and persistent mem	786 TB	> 480 TB	> 7 PB
File system capacity	26 PB	10 PB (initial)	> 150 PB
File system throughput	300 GB/s	210 GB/s (initial)	> 1 TB/s
Peak Power Consumption	4.8 MW	1.7 MW	13 MW
GFLOPS/watt	2.1	> 5	> 13
Facility Area	1,536 sq. ft.	~1,000 sq. ft.	~3,000 sq. ft.

What changes, what doesn't

⊙Same

many core
GPFS
MPI+OpenMP
Cobalt scheduler

- ⊙Different
 - Network
 - ⊚ RAS

 - System software
 - © Cray Programming
 Environment
 - ◎ On package, HBM memory

SSDs

Future/Opportunities

- \odot We WILL port
 - Cobalt
 - Monitoring
- \odot Much of our reporting depends on it
- \odot We are looking at abstractions and architectural improvements that will make this easier to use on general machines
- ⊙ We have also been leaning on Cray and Intel to work with us to develop standardized interfaces and mechanisms for obtaining this kind of data
- \odot Opportunities to share/codevelop tools

Other opportunities

- \odot Evaluate each other's Petascale computers and software stacks
 - Scaling studies, tools, libraries, compilers
- \odot Modeling and simulation of applications
- \odot Community codes
- \odot Visualization support: software, techniques
- \odot Industry engagements



Acknowledgment

⊙ This research used resources of the Argonne Leadership Computing Facility, which is a DOE Office of Science User Facility supported under Contract DE-AC02-06CH11357.



Acknowledgements

 \odot The entire ALCF team

Questions?

Mark Fahey <mfahey@anl.gov>